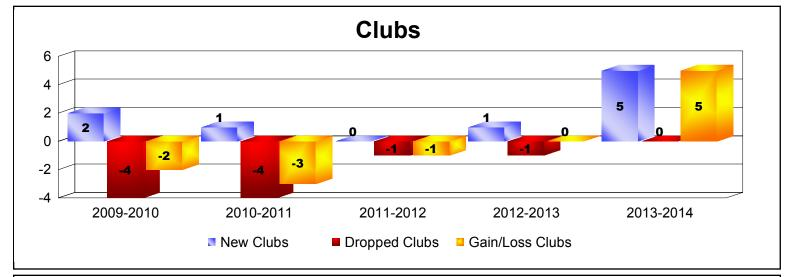
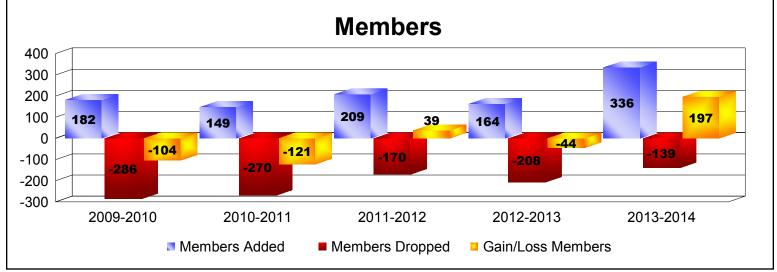
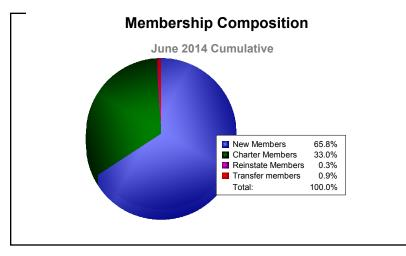
District LA 3

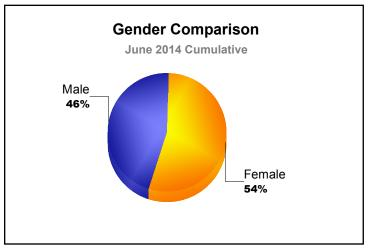
As of June 2014 Cumulative

Year	New Clubs	Dropped Clubs	Gain/ Loss Clubs	New Members	Charter Members	Reinstate Members	Transfer Members	Total Member Added	Total Members Dropped	Gain/ Loss Members
2009-2010	2	-4	-2	128	53	0	1	182	-286	-104
2010-2011	1	-4	-3	103	35	8	3	149	-270	-121
2011-2012	0	-1	-1	201	0	5	3	209	-170	39
2012-2013	1	-1	0	125	25	2	12	164	-208	-44
2013-2014	5	0	5	221	111	1	3	336	-139	197
Average	2	-2	0	156	45	3	4	208	-215	-7









MBR0065 Page 1 of 1 9/2/2014 12:29:11PM